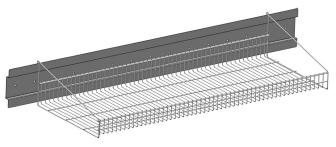
Wall Brackets for Wall Grid Shelving



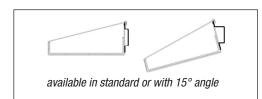
Specification Sheet

Short Form Specifications

Eagle Wall Bracket for Wall Grid Shelving, model _. Designed for use with Wall Grid Shelving* (sold separately). 14 gauge 300 series stainless steel construction. 1/4"-diameter mounting holes** spaced 4" apart. Stopper at each upper corner of bracket prevents shelf from sliding off. Available in standard or with 15° angle.



standard wall bracket shown with wall grid shelf (sold separately)



| Item | No.: | | | |
|---------|------|--|--|--|
| Project | No.: | | | |
| S.I.S. | No.: | | | |
| | | | | |

Wall Brackets for Wall Grid Shelving

MODELS: WSR36-S WSR36-S-15 WSR42-S WSR42-S-15 WSR48-S WSR48-S-15 WSR54-S WSR54-S-15 WSR60-S WSR60-S-15

Design and Constructions Features

- 14 gauge 300 series stainless steel construction.
- 32" to 56" (818 to 1422mm) length accommodates Eagle's Wall Grid Shelves*.
- Stopper at each upper corner of wall bracket prevents wall grid shelf from sliding off.
- 1/4" (6mm)-diameter mounting holes, spaced 4" (102mm) apart, enables mounting** to wall studs typically spaced 16" (406mm) apart.
- Wall brackets available in standard or with 15° angle to slant the shelving downward.

See spec sheet #EG02.00C for Wall Grid Shelves.

** Wall mounting hardware not included.

EAGLE GROUP 100 Industrial Boulevard, Clayton, DE 19938-8903 USA Phone: 302-653-3000 • 800-441-8440 • Fax: 302-653-2065 www.eaglegrp.com www.eaglemhc.com

For custom configuration or fabrication needs, contact our SpecFAB® Division. Phone: 302-653-3000 • Fax: 302-653-2065 • e-mail: quotes@eaglegrp.com

Auto**Quotes**

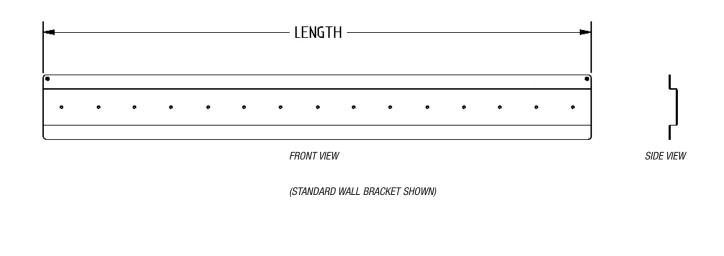
EG02.14 Rev. 12/24

Spec sheets available for viewing, printing or downloading from our online literature library at our websites



| Item No.: | |
|--------------|--|
| Project No.: | |
| S.I.S. No.: | |

Wall Brackets for Wall Grid Shelving



| | | acket | weig | ht | with Standard Design | with Slanted Design |
|---|-----|-------|------|-----|----------------------------|---------------------------|
| i | in. | mm | lbs. | kg | model # | model # |
| ; | 32″ | 818 | 9.6 | 4.4 | WSR36-S | WSR36-S-15 |
| ; | 38″ | 965 | 10.6 | 4.8 | WSR42-S | WSR42-S-15 |
| 4 | 44″ | 1104 | 11.6 | 5.3 | WSR48-S | WSR48-S-15 |
| Į | 50″ | 1270 | 12.7 | 5.8 | WSR54-S | WSR54-S-15 |
| Į | 56″ | 1422 | 13.7 | 6.2 | WSR60-S | WSR60-S-15 |

Please note: Wall bracket(s) must be mounted to a solid surface or studs in a wall. User needs to determine installation materials and methods suitable to hold and support the bracket(s), shelf, and shelf contents.

EAGLE GROUP 100 Industrial Boulevard, Clayton, DE 19938-8903 USA Phone: 302-653-3000 or 800-441-8440 • Fax: 302-653-2065 www.eaglegrp.com • www.eaglemhc.com

Printed in U.S.A. ©2024 by Eagle Group **Rev. 12/24**

Spec sheets available for viewing, printing or downloading from our online literature library at our websites

Although every attempt has been made to ensure the accuracy of the information provided, we cannot be held responsible for typographical or printing errors. Information and specifications are subject to change without notice. Please confirm at time of order.