

Profit from the Eagle Advantage®

Specification Sheet

Short Form Specifications

Eagle Group Corner Mop Sink with Drop Edge, model _______. Constructed of type 304 stainless steel, with 8"- or 12"-deep fabricated bowl with drop edge. Includes full apron and drain with flat strainer plate.

Item No.:	
Project No.:	
S.I.S. No.:	

Corner Mop Sinks with Drop Front Edge

MODELS:

☐ F2121-8-CDE	312688
☐ <i>F2121-12-CDE</i>	312689
□ <i>F2424-8-CDE</i>	□ 312690
☐ <i>F2424-12-CDE</i>	321561



corner mop sink #F2121-8-CDE

Design & Construction Features:

- Heavy gauge type 304 stainless steel bowl and skirt
- Fabricated bowl is fully welded and polished
- Bowl is creased to improve drainage and prevent pooling
- Front is dropped 3"
- Bowl is fully welded in skirt
- Drain is 2" brass no-caulk shower drain with 4½" stainless steel strainer

Options / Accessories

- ☐ 3-Pole mop holder
- ☐ 4-Pole mop holder
- ☐ Hose and bracket
- Service faucet

EAGLE GROUP

100 Industrial Boulevard, Clayton, DE 19938-8903 USA Phone: 302-653-3000 • 800-441-8440 • Fax: 302-653-2065 www.eaglegrp.com

www.eaglemhc.com

Certifications / Approvals





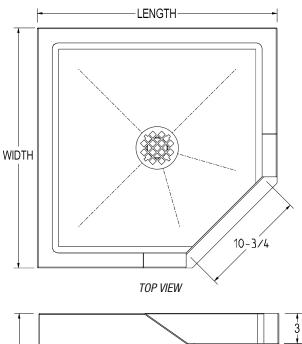
For custom configuration or fabrication needs, contact our **SpecFAB® Division**. Phone: 302-653-3000 • Fax: 302-653-2065 • e-mail: quotes@eaglegrp.com

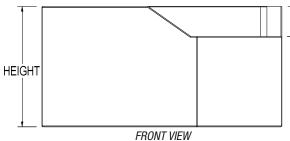
EG20.08A Rev. 05/24

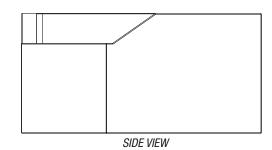


Item No.:
Project No.:
S.I.S. No.:

Corner Mop Sinks with Drop Front Edge







	bowl size		overall size		1	
	width x length x depth		width x length x height		weight	
model #	in.	mm	in.	mm	lbs.	kg
F2121-8-CDE	21" x 21" x 8"	533 x 533 x 203	24" x 24" x 12"	610 x 610 x 305	76	34.5
F2121-12-CDE	21" x 21" x 12"	533 x 533 x 305	24" x 24" x 16"	610 x 610 x 406	89	40.3
F2424-8-CDE	24" x 24" x 8"	610 x 610 x 203	27" x 27" x 12"	686 x 686 x 305	91	41.3
F2424-12-CDE	24" x 24" x 12"	610 x 610 x 305	27" x 27" x 16"	686 x 686 x 406	97	44.0

Optional Accessories

				weight	
	model #	description	lbs.	kg	
	312688	3-pole mop holder, 18" x 4" (457 x 102mm), projects out 1%" (35mm)	4	1.8	
	321561	4-pole mop holder, 24" x 4" (610 x 102mm), projects out 1" (25mm)	4.5	2.0	
	312689	Hose & bracket, 30" (762mm) length	8	3.6	
	312690	Service faucet, 8" (203mm) center, ½" (13mm) NPT female inlets, comes with vacuum breaker	11	5.0	

EAGLE GROUP

100 Industrial Boulevard, Clayton, DE 19938-8903 USA Phone: 302-653-3000 or 800-441-8440 • Fax: 302-653-2065 www.eaglegrp.com • www.eaglemhc.com

Printed in U.S.A. ©2024 by Eagle Group

Rev. 05/24