Electric Water Bath Steam Tables—Open Base



Specification Sheet

Short Form Specifications

Eagle Hot Food Tables, open base design, model ______. Top and body to be heavy gauge type 430 stainless steel, with top being removable for cleaning or replacement. All top openings sized to accommodate $12^{"} \times 20^{"}$ steam table pans. Water pan to be all-welded 16/304 stainless steel with recessed well to house copper sheathed immersion heater (3000 - 5000 watt heater), with $1\frac{1}{2}^{"}$ diameter brass drain assembly. Thermostat temperature control, automatic low water cutoff, with built-in manual reset button. Polyethylene $8^{"}$ wide cutting board and stainless steel dish shelf provided. Wiring to terminate in J-Box and requires field wiring. Legs to be $1\frac{5}{2}^{"}$ 0.D., galvanized tubing, with galvanized adjustable undershelf and adjustable non-marking plastic bullet feet.





Options / Accessories

- Bolted-in undershelf
- Food pans/insets
- Overshelves
- Tray slides/shelf
- Dish shelf
- Stainless steel legs
- □ Stainless steel feet
- Rolltop cover
- Hardwood cutting board
- AutoFill[®] automatic water fill system

See Catalog Sheet #EG30.18 for information on optional Flex-Master® overshelves

EAGLE GROUP

100 Industrial Boulevard Clayton, DE 19938-8903 USA Phone: 302-653-3000 • 800-441-8440

Fax: 302-653-2065

www.eaglegrp.com • www.eaglemhc.com

For custom configuration or fabrication needs, contact our **SpecFAB® Division.** Phone: 302-653-3000 • Fax: 302-653-2065 • e-mail: quotes@eaglegrp.com

Item No.:	
Project No.:	
S.I.S. No.:	

Electric Water Bath Steam Tables —Open Base

MODELS:

UWT2-208	🖵 WT4-208	🗆 SWT2-208	🗆 SWT4-208
🗆 WT2-240	🗆 WT4-240	🗆 SWT2-240	🗆 SWT4-240
🗆 WT3-208	🗆 WT5-208	🗆 SWT3-208	🗆 SWT5-208
🗆 WT3-240	🗆 WT5-240	🗆 SWT3-240	🗆 SWT5-240

Construction

- Table body and top constructed of highly polished 20 gauge 430 series stainless steel.
- Top is die-stamped beaded openings measuring $12\frac{3}{2}$ x $20\frac{3}{2}$ (307 x 510mm).
- A poly cutting board, 8" (203mm) wide and ½" (13mm) thick, is mounted on stainless steel brackets located on control side of unit.
- Cutting board and stainless steel dish shelf are standard on all models.
- Legs are 1%" (42mm) 0.D. galvanized tubing fitted with adjustable, non-marking plastic feet.
- Undershelf is constructed of galvanized steel.

Water pan

• 16 gauge 304 series stainless steel all seamless welded construction with recessed well to accommodate immersion heater and 1½ (38mm)-diameter brass drain assembly.

Immersion heater

• Copper-sheathed 3000- to 5000-watt heater (depending on model). Thermostatic temperature control.

Automatic low water cutoff

• Complete with built-in manual reset button feature.

Wiring

- All wiring terminates within junction box adjacent to control, and requires field wiring (all units are listed by Underwriters Laboratories).
- All units are designed for field wiring by others.





EG30.13 Rev. 08/22

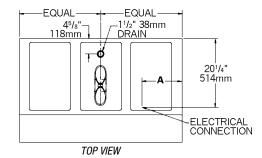
Spec sheets available for viewing, printing or downloading from our online literature library at www.eaglegrp.com



ltem	No.:	_
roject	No.:	_
SIS	No ·	

Ρ

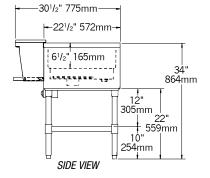
Electric Water Bath Steam Tables—Open Base

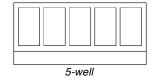


مان	
ELECTRICAL CONNECTION 559mm	
<i>FRONT VIEW</i>	

3-well

Dimension A			
2 well	7¾″ (187mm)		
3 well	11%″ (1219mm)		
4 well	15%″ (1613mm)		
5 well	23¾″ (2007mm)		





WITH GALVANIZED LEGS & UNDERSHELF model #	WITH STAINLESS STEEL LEGS & UNDERSHELF model #	# of top openings	electrical data	len in.	igth mm	wei Ibs.	ght kg
WT2-208	SWT2-208	2	3000W, 208V, 14.4A	33″	838	94	42.6
WT2-240	SWT2-240	2	3000W, 240V, 12.5A	33″	838	94	42.6
WT3-208	SWT3-208	3	3000W, 208V, 14.4A	48″	1219	125	56.7
WT3-240	SWT3-240	3	3000W, 240V, 12.5A	48″	1219	125	56.7
WT4-208	SWT4-208	4	4000W, 208V, 19.2A	63½″	1613	146	66.2
WT4-240	SWT4-240	4	4000W, 240V, 16.7A	63½″	1613	146	66.2
WT5-208	SWT5-208	5	5000W, 208V, 24.1A	79″	2007	183	83.0
WT5-240	SWT5-240	5	5000W, 208V, 20.8A	79″	2007	183	83.0

4-well

FLEX-MASTER® Overshelf Kits

2-well

\A/ITI |

Both kits include two 16/304 overshelves and four 30[°] (762mm) posts. Add suffix specified to order kit (example: DHT2-120**-FMU**), or design your own using standard components from EG30.18.

description	add suffix
10" (254mm) overshelves	
15" (381mm) overshelves, plus one ladle rack	-FMU

Printed in U.S.A. ©2022 by Eagle Group **Rev. 08/22**

EAGLE GROUP

100 Industrial Boulevard, Clayton, DE 19938-8903 USA Phone: 302-653-3000 or 800-441-8440 • Fax: 302-653-2065 www.eaglegrp.com • www.eaglemhc.com

Spec sheets available for viewing, printing or downloading from our online literature library at www.eaglegrp.com

Although every attempt has been made to ensure the accuracy of the information provided, we cannot be held responsible for typographical or printing errors. Information and specifications are subject to change without notice. Please confirm at time of order.