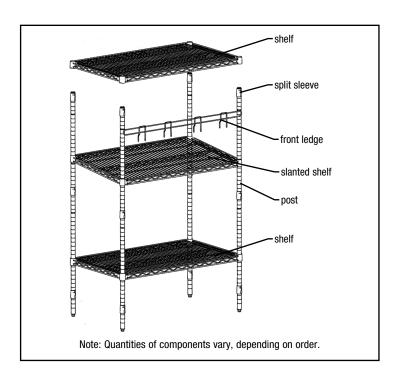
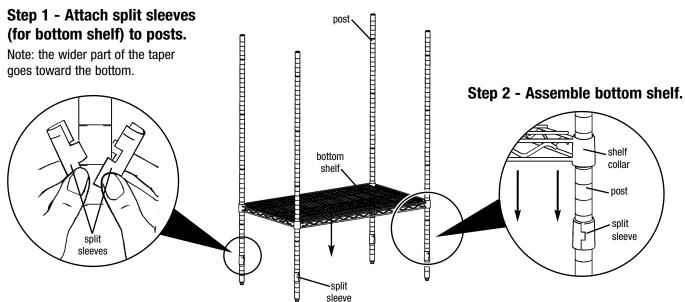
INSTRUCTION SHEET #A218844

Modular Bag-n-Box ASSEMBLY INSTRUCTIONS

CAUTION

INSPECT CONTENTS IMMEDIATELY AND FILE CLAIM WITH DELIVERING
CARRIER FOR ANY DAMAGE. **SAVE YOUR BOX AND ALL PACKING MATERIALS.**YOU ARE RESPONSIBLE FOR DAMAGE TO YOUR UNIT IF RETURNED IMPROPERLY PACKED.





EG9977 Revised 09/23

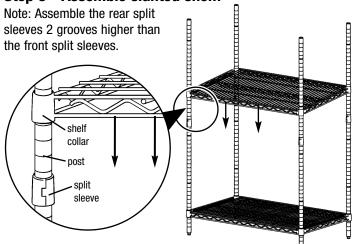
(continued on back page



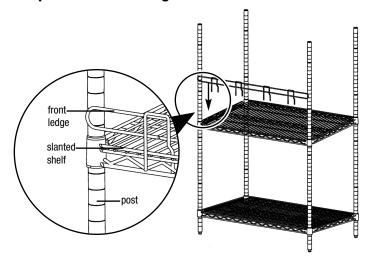
- 100 Industrial Boulevard, Clayton, Delaware 19938-8903 U.S.A.
- Phone: 302/653-3000 800/441-8440
- Fax: 302/653-2065 www.eaglegrp.com

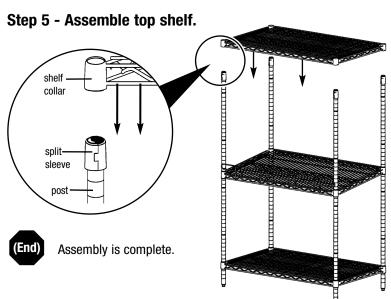
Modular Bag-n-Box ASSEMBLY INSTRUCTIONS

Step 3 - Assemble slanted shelf.



Step 4 - Add front ledge to the slanted shelf.







- 100 Industrial Boulevard, Clayton, Delaware 19938-8903 U.S.A.
- Phone: 302/653-3000 800/441-8440
- Fax: 302/653-2065 www.eaglegrp.com