

Profit from the Eagle Advantage®

Specification Sheet

Short Form Specifications

Eagle LIFETIME Series Stepped Angle Rack, model ______. Constructed of heavy duty 6063-T5 aluminum alloy. Fully welded frame, 1" square tubular crossbracing, base consists of $1\frac{1}{2}$ " x $1\frac{1}{2}$ " square aluminum tubing with caster plates welded to bottom, $6\frac{1}{6}$ " wide "stepped-type" extruded aluminum angle slides welded to uprights. Lifetime guarantee against rust, corrosion, workmanship and material defects.

Item No.:	_
Project No.:	_
S.I.S. No.:	_
	_

LIFETIME Series Stepped-Angle Racks

- **□4640**
- **□4642**
- **□4635**
- **□**14637



LIFETIME Series stepped-angle pan rack

Design and Construction Features

- LIFETIME GUARANTEE against:
 - rust and corrosion
 - material defects and workmanship
- Racks accommodate a variety of sheet pans and trays.
- Fully-welded frame features 1½" x 1¾" (38 x 45mm) heavy-duty "D"-shaped tube construction.
- All heavy duty type 6463-T5 alloy aluminum welded construction.
- Crossbracing consists of 1" (25mm) square tubing.
- Unit base consists of 1½" (38mm) square aluminum tubing with caster plates welded to the bottom.
- Heavy duty 6" x 2" (152 x 51mm) non-marking swivel plate casters.
- 6% (157mm)-wide "stepped-type" extruded angle slides are welded to uprights.
- Three welds per angle connection.

Options / Accessories

- Caster locks
- Perimeter bumpers
- Corner bumpers
- □ Pan stop
- Solid base

EAGLE GROUP

100 Industrial Boulevard, Clayton, DE 19938-8903 USA
Phone: 302-653-3000 • 800-441-8440 • Fax: 302-653-2065
www.eaglegrp.com
www.eaglegrpnews.com
www.eaglemhc.com

For custom configuration or fabrication needs, contact our **SpecFAB® Division.** Phone: 302-653-3000 • Fax: 302-653-2065 • e-mail: guotes@eaglegrp.com





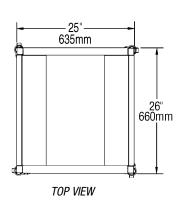


EG60.34 Rev. 08/23



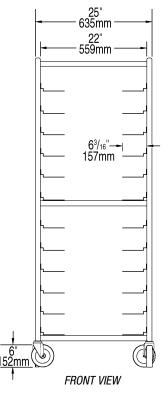
Item No.:
Project No.:
S.I.S. No.:

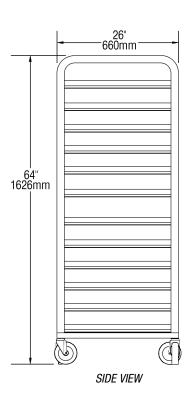
LIFETIME Series Stepped-Angle Racks



Sizes of Applicable Pans & Trays:

- Roast/bake pans: 20" x 22", 18" x 26", 10" x 20"
- Steamtable pans: 12" x 18", 12" x 20"
- Bun pans: 18" x 13", 18" x 26"
- Service trays: 15" x 20", 14" x 18"
- Maxi pan: 20¾ x 25½
- Standard gastro-norm pans: 20¾ x 25½





(note: stepped-angle roll-in rack shown)

Roll-In Racks

overall dimensions										ide	number	
	l width		depth		height		weight		spacing		of	
model #	in.	mm	in.	mm	in.	mm	lbs.	kg	in.	mm	slides	
4635	25"	635	26"	660	64"	1626	91	41.3	4½"	114	12	
4637	25"	635	26"	660	64"	1626	114	51.7	3″	76	18	

Pan Racks

overall dimensions —									slide		number	
	l width		depth		height		weight		spacing		of	
model #	in.	mm	in.	mm	in.	mm	lbs.	kg	in.	mm	slides	
4640	25"	635	26"	660	73"	1854	92	41.7	4½"	114	12	
4642	25"	635	26"	660	73"	1854	74	33.6	3″	76	18	

EAGLE GROUP

100 Industrial Boulevard, Clayton, DE 19938-8903 USA Phone: 302-653-3000 or 800-441-8440 • Fax: 302-653-2065 www.eaglegrp.com • www.eaglegrpnews.com • www.eaglemhc.com

Printed in U.S.A. ©2023 by Eagle Group

Rev. 08/23