



Specification Sheet

#### **Short Form Specifications**

Eagle Panco<sup>®</sup> Open Lug Rack, model

All-welded aluminum construction with 1" square tubular frame and supports. Crossbracing runs side-to-side and front-to-back on top and bottom. 1% x 1% extruded aluminum angle tray slides. Slide spacing is 1011/16" to accommodate (6, 4, 2, or 1) lugs. Furnished with 5"-diameter casters. Shipped assembled.



model #OLR-6A

#### **Options / Accessories**

- Casters with locking brakes
- Rotary bumpers
- Perimeter bumper
- Vertical corner bumpers
- Pan stop
- Nesting lug bin (#NL1626)

#### **EAGLE GROUP**

100 Industrial Boulevard, Clayton, DE 19938-8903 USA Phone: 302-653-3000 • Fax: 302-653-2065 www.eaglegrp.com

Foodservice Division: Phone 800-441-8440 MHC/Retail Display Divisions: Phone 800-637-5100

For custom configuration or fabrication needs, contact our SpecFAB® Division. Phone: 302-653-3000 • Fax: 302-653-2065 • e-mail: guotes@eaglegrp.com

EG60.19 Rev. 06/14

# Panco<sup>®</sup> Open Lug Racks

Item No.:

Project No.: \_\_\_\_\_

S.I.S. No.: \_\_\_\_\_

**MODELS:** DLR-6A □OLR-4A DLR-2A DOLR-1A **NL1626** 

#### **Design and Construction Features**

- · Heavy duty all-aluminum welded construction.
- Frame and supports: 1" (25mm) square aluminum tubing. Crossbracing runs side-to-side and front-to-back on top and bottom of unit.
- Tray slides: extruded aluminum angle 1<sup>7</sup>/<sub>6</sub> high x 1<sup>3</sup>/<sub>8</sub> wide x 1/16"-thick (37 x 48 x 2mm) bearing surface. Slides are riveted to frame 1011/16" (272mm) apart.
- Casters: 5" (127mm)-diameter non-marking swivel stem plated casters with polymer tread.
- Shipped assembled.

#### **AUTOQUOTES Certifications / Approvals** NSF

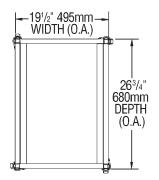


Spec sheets available for viewing, printing or downloading from our online literature library at www.eaglegrp.com Eagle Foodservice Equipment, Eagle MHC, SpecFAB®, and Retail Display are divisions of Eagle Group. ©2014 by the Eagle Group

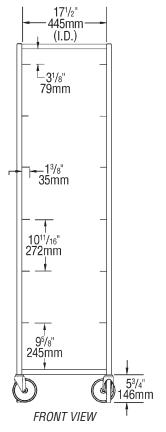


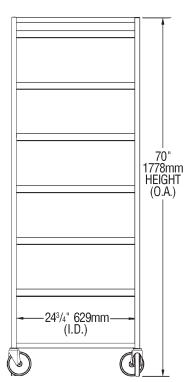
Item No.:	
Project No.:	
S.I.S. No.:	

## Panco® Open Lug Racks



TOP VIEW





SIDE VIEW

(model #OLR-6A shown)

	wid		overall dimension depth		ns height		sliding space		lug	weight	
model #	l in.	mm	in.	mm	in.	mm l	in.	mm	capacity	lbs.	kg
OLR-6A	19½″	495	26¾″	680	70″	1778	<b>10</b> <sup>1</sup> / <sub>16</sub> ″	272	6	25	11.3
OLR-4A	19½″	495	26¾″	680	51″	1295	<b>10</b> <sup>1</sup> / <sub>16</sub> ″	272	4	20	9.0
OLR-2A	19″	482	26″	660	31%″	797	<b>10</b> <sup>1</sup> <sup>1</sup> / <sub>16</sub> ″	272	2	13	6.4
OLR-1A	15¾″	400	26″	660	20%″	524	n/a	a	1	9	5.4

### Nesting Lug Bin

	overall dimensions								
	wid	lth	dep	oth	height				
model #	l in.	mm	in.	mm	in.	mm			
NL1626	15½″	394	26½″	673	8″	203			

#### EAGLE GROUP

100 Industrial Boulevard, Clayton, DE 19938-8903 USA Phone: 302-653-3000 • Fax: 302-653-2065 www.eaglegrp.com

Foodservice Division: Phone 800-441-8440 MHC/Retail Display Divisions: Phone 800-637-5100 Printed in U.S.A. ©2014 by Eagle Group **Rev. 06/14** 

Spec sheets available for viewing, printing or downloading from our online literature library at www.eaglegrp.com

Although every attempt has been made to ensure the accuracy of the information provided, we cannot be held responsible for typographical or printing errors. Information and specifications are subject to change without notice. Please confirm at time of order.