

Profit from the Eagle Advantage®

## **Specification Sheet**

#### **Short Form Specifications**

Eagle Director's Choice® Hot Food Service Counter, model \_\_\_\_\_\_. Top to be 16/304 stainless steel turned down on all sides. Fully welded 1½" square stainless steel tubular frame with type 304 aprons on all sides. Sealed wells accept 12" x 20" food pans, and feature individual thermostatic controls. Single or three phase, wired to a 10' cord and plug. Fully mobile with 5" poly tread casters, half with brake.





#### **Options / Accessories**

- ☐ End panels (in lieu of aprons)
  ☐ Front panels (in lieu of aprons)
  ☐ Christope should trave slide.\*
- ☐ Stainless steel tray slide\*
- Work shelf\*\*
- ☐ Plate shelves
- ☐ Convenience outlets
- ☐ Bullet feet (in lieu of casters)
- ☐ Removable undershelves
- \* Available in solid ribbed, square tubular or round tubular. For front, rear, or ends. See spec sheet **#EG33.07A**
- \*\* Available in hardwood, stainless steel, poly, or Richlite®. For front, rear, or ends. See spec sheet #EG33.07A

# Item No.: \_\_\_\_\_\_ Project No.: \_\_\_\_\_ S.I.S. No.: \_\_\_\_\_

# Director's Choice® Hot Food Service Counters

#### MODELS:

<b>□</b> DCS3-TMU-A	☐ DCS5-TMU-B	☐ DCS4-TMLL-B
<b>□</b> DCS3-TMU-B	☐ DCS5-TMU-B-3	☐ DCS4-TMLL-B-3
<b>□</b> DCS3-TMU-B-3	□ DCS5-TMU-C	□ DCS4-TMLL-C
<b>□</b> DCS3-TMU-C	☐ DCS5-TMU-C-3	☐ DCS4-TMLL-C-3
<b>□</b> DCS3-TMU-C-3	□ DCS6-TMU-B	□ DCS4-TMLR-B
<b>□</b> DCS4-TMU-B	☐ DCS6-TMU-B-3	☐ DCS4-TMLR-B-3
<b>□</b> DCS4-TMU-B-3	□ DCS6-TMU-C	□ DCS4-TMLR-C
<b>□</b> DCS4-TMU-C	☐ DCS6-TMU-C-3	☐ DCS4-TMLR-C-3
□ DCS4-TMU-C-3		

#### Design and Construction Features—All Models

- Top is constructed of 16 gauge type 304 stainless steel, welded and polished.
- Welded 1½" (38mm) type 304 stainless steel square tubular base construction.
- Fully-insulated heat wells are sealed, accept 12" x 20" (305 x 508mm) food pans, and feature individual thermostat controls.
- Single or three phase, wired to a 10' (3048mm) cord and plug.
- Fully mobile standard 5" (127mm) poly tread casters.
- ¾" (19mm) drain.

#### "U"-Shaped Models

 Includes eight 5" (127mm)-diameter casters, four with brake.

#### "L"-Shaped Models

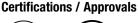
• Includes five 5" (127mm)-diameter casters, three with brake.

#### **EAGLE GROUP**

100 Industrial Boulevard, Clayton, DE 19938-8903 USA Phone: 302-653-3000 • 800-441-8440 • Fax: 302-653-2065 www.eaglegrp.com

www.eaglemhc.com

For custom configuration or fabrication needs, contact our **SpecFAB® Division**. Phone: 302-653-3000 • Fax: 302-653-2065 • e-mail: quotes@eaglegrp.com









EG33.20 Rev. 11/23



Item No.:	
Project No.:	
S.I.S. No.:	

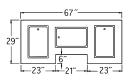
### **Director's Choice® Hot Food Service Counters**

Model number with suffix  $-\mathbf{A} = 120V$  unit with 1200W per well.

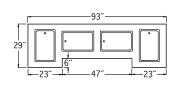
Model number with suffix  $-\mathbf{B} = 208V/240V$  unit with 900W/1200W per well.

Model number with suffix  $-\mathbf{C} = 208V/240V$  unit with 1200W/1600W per well.

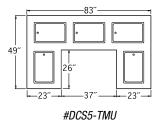
#### "U" Shaped Units

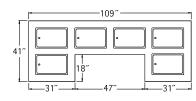


#DCS3-TMU



#DCS4-TMU

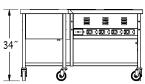




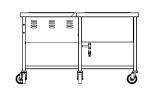
#DCS6-TMU

# of length					SINGLE-PHASE			THREE-PHASE		
wells	in.	mm	volts	watts	amps	NEMA plug	model #	amps	<b>NEMA</b> plug	model #
3	50″	1270	120V	3600W	30.0A	5-50P	DCS3-TMU-A	-	-	n/a
3	50"	1270	208/240V	2700/3600W	13.0/15.0A	5-20P	DCS3-TMU-B	7.5/8.7A	15-20P	DCS3-TMU-B-3
3	50″	1270	208/240V	3600/4800W	17.3/20.0A	5-30P	DCS3-TMU-C	10.0/11.6A	15-20P	DCS3-TMU-C-3
4	64″	1626	208/240V	3600/4800W	17.3/20.0A	5-30P	DCS4-TMU-B	11.5/13.2A	15-20P	DCS4-TMU-B-3
4	64"	1626	208/240V	4800/6400W	23.1/26.7A	5-30P/5-50P	DCS4-TMU-C	15.3/17.7A	15-20P/15-30P	DCS4-TMU-C-3
5	78″	1981	208/240V	4500/6000W	21.6/25.0A	5-30P/5-50P	DCS5-TMU-B	15.0/17.3A	15-20P/15-30P	DCS5-TMU-B-3
5	78″	1981	208/240V	6000/8000W	28.8/33.3A	5-50P	DCS5-TMU-C	20.0/23.1A	15-30P/15-30P	DCS5-TMU-C-3
6	96″	2438	208/240V	5400/7200W	26.0/30.0A	5-50P	DCS6-TMU-B	15.0/17.3A	15-20P/15-30P	DCS6-TMU-B-3
6	96″	2438	208/240V	7200/9600W	34.6/40.0A	5-50P	DCS6-TMU-C	20.0/23.1A	15-30P/15-30P	DCS6-TMU-C-3

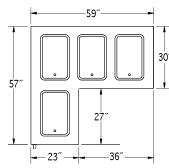
#### "L" Shaped Units



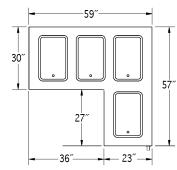
FRONT VIEW OF #DCS4-TMLL (OPERATOR'S SIDE)



SIDE VIEW OF #DCS4-TMLL



TOP VIEW OF #DCS4-TMLL



TOP VIEW OF #DCS4-TMLR

# of	# of length			SINGLE-PHASE —			THREE-PHASE			
wells	in.	mm	volts	watts	amps	NEMA plug	model #	amps	NEMA plug	model #
4	64"	1626	208/240V	3600/4800W	17.3/20.0A	5-30P	DCS4-TMLL-B	11.5/13.2A	15-20P	DCS4-TMLL-B-3
4	64"	1626	208/240V	4800/6400W	23.1/26.7A	5-30P/5-50P	DCS4-TMLL-C	15.3/17.7A	15-20P/15-30P	DCS4-TMLL-C-3
4	64″	1626	208/240V	3600/4800W	17.3/20.0A	5-30P	DCS4-TMLR-B	11.5/13.2A	15-20P	DCS4-TMLR-B-3
4	64"	1626	208/240V	4800/6400W	23.1/26.7A	5-30P/5-50P	DCS4-TMLR-C	15.3/17.7A	15-20P/15-30P	DCS4-TMLR-C-3

<sup>&</sup>quot;TMLL" indicates fourth well at left, standing at operator's side of unit.

#### **EAGLE GROUP**

100 Industrial Boulevard, Clayton, DE 19938-8903 USA Phone: 302-653-3000 or 800-441-8440 • Fax: 302-653-2065 www.eaglegrp.com • www.eaglemhc.com

Printed in U.S.A. ©2023 by Eagle Group

Rev. 11/23

<sup>&</sup>quot;TMLR" indicates fourth well at right, standing at operator's side of unit.