

Profit from the Eagle Advantage®

Specification Sheet

Short Form Specifications

Eagle Enclosed Base Open Front Urn Stand, model ______. Top is 16/430 stainless steel, with heavy gauge stainless steel body and full depth stainless steel undershelf. Urn trough slopes to a 1" drain and furnished with a removable stainless steel louvered grate. 1%" O.D. stainless steel tubular legs with adjustable stainless steel bullet feet.


Eagle Enclosed Base Urn Stand with Sliding Doors, model ______. Top is 16/430 stainless steel, with heavy gauge stainless steel body and full depth stainless steel undershelf. Stainless steel sliding doors on front with recessed handles. Urn trough slopes to a 1" drain and furnished with a removable stainless steel louvered grate. 1%" O.D. stainless steel tubular legs with adjustable stainless steel bullet feet.



Options / Accessories**

☐ Center shelf (add suffix "-CS")	□ Tray shelf
□ Overshelf	☐ Casters

☐ Serving shelf ☐ Spec-Master® marine edge ☐ Tray slide ☐ Decorative laminates



Urn Stands—Enclosed Base

MODELS:		
□ <i>US30B</i>	□ <i>US40B</i>	☐ US50B
☐ US3CB	☐ US4CB	☐ US5CB

Construction

- Top is constructed of 16 gauge type 430 series stainless steel with hat channel support.
- Table body is constructed of highly polished 20 gauge stainless steel.
- Legs are 1%" (41mm) 0.D. stainless steel tubing fitted with adjustable stainless steel bullet feet.
- Bottom shelf is full depth of unit and welded to outer wrapper.
- Urn trough is 4¾" (121mm) wide across top, sloped toward 1" (25mm) drain and complete with full length removable louvered grate.

Sliding doors (when indicated)

- 22 gauge stainless steel construction, complete with recessed stainless steel handle.
- Doors sit within an exclusive rollerless track assembly, providing easier cleaning and lower maintenance.

EAGLE GROUP

100 Industrial Boulevard, Clayton, DE 19938-8903 USA
Phone: 302-653-3000 • 800-441-8440 • Fax: 302-653-2065
www.eaglegrp.com
www.eaglegrpnews.com
www.eaglemhc.com

For custom configuration or fabrication needs, contact our **SpecFAB® Division**. Phone: 302-653-3000 • Fax: 302-653-2065 • e-mail: quotes@eaglegrp.com







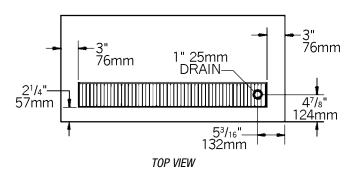
EG30.10 Rev. 02/23

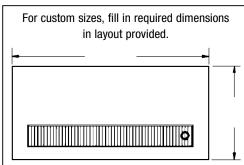
^{**} For more accessories, see Catalog Sheets #EG30.20A and EG30.20B

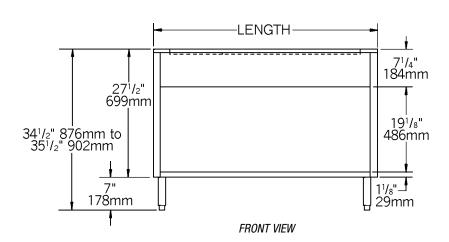


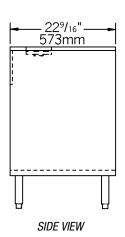
Item No.:	
Project No.:	
S.I.S. No.:	

Urn Stands—Enclosed Base









WITH (WITH OPEN FRONT WITH SLIDING DOORS		I				
	we	eight	weight		length		
model #	lbs.	kg	model #	lbs.	kg	in.	mm
US30B	225	102.1	US3CB	233	105.7	48″	1219
US40B	265	120.2	US4CB	274	124.3	63½"	1613
US50B	305	138.3	US5CB	315	142.9	79″	2007

All models available with casters. To order, add prefix "P" to model number. Example: PUS50B If urn trough is desired on rear side, add suffix "R" to model number. Example: US30BR

EAGLE GROUP

100 Industrial Boulevard, Clayton, DE 19938-8903 USA Phone: 302-653-3000 or 800-441-8440 • Fax: 302-653-2065 www.eaglegrp.com • www.eaglegrpnews.com • www.eaglemhc.com

Printed in U.S.A. ©2023 by Eagle Group

Rev. 02/23