

Profit from the Eagle Advantage®

Specification Sheet

Short Form Specifications

Eagle	Chemical	Storage	Wall	Cabinet,	mode
		Available	with hea	avy gauge typ	e 300 o
430 ser	ies stainless s	teel construc	ction, wit	th stainless st	eel fixed
center s	shelf and top s	sloped for cle	eaning. E	Back is recess	sed, with
conceal	ed mounting p	plate for inst	allation.	Available wit	h left- o
right-hi	nged door, wi	ith or withou	ut factor	y-installed do	oor lock
Door is	double-panel	stainless st	eel, with	magnetic ca	itch, and
remova	ble for cleanir	ng. All units	are 24″	(610mm) end	I-to-end
15" (381	1 mm) front-to	-hack			

Item No.:	
Project No.:	
S.I.S. No.:	

Chemical Storage Wall Cabinets

- ☐ WCH-24C-L
- ☐ WCH4-24C-L
- □ WCH-24C-LL□ WCH-24C-R
- □ WCH4-24C-LL□ WCH4-24C-R
- ☐ WCH-24C-RL
- ☐ WCH4-24C-RL



Design and Construction Features

- Units available with 300 or 430 series stainless steel construction.
- Top is sloped forward to help reduce dust build-up.
- Stationary center shelf features safety edges. Additional shelves can be specified and are factory installed.
- Ends, back and bottom are folded and spot-welded together.
 All feature safety edges.
- Back is recessed, with full-length concealed mounting plate for easy installation*. "Z"-brackets included.
- Both side panels are vented.
- Cabinets are available left- or right-hinged stainless steel doors, with or without door lock.
- All doors are double-panel and removable for easy cleaning.

EAGLE GROUP 100 Industrial Boulevard Clayton, DE 19938-8903 USA Phone: 302-653-3000 • 800-441-8440

Fax: 302-653-2065

www.eaglegrp.com • www.eaglemhc.com

For custom configuration or fabrication needs, contact our **SpecFAB® Division**. Phone: 302-653-3000 • Fax: 302-653-2065 • e-mail: quotes@eaglegrp.com



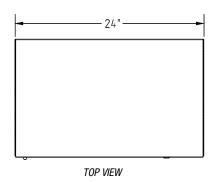
EG20.11 Rev. 04/22

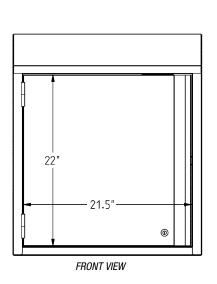
^{*} Wall mounting hardware not included.

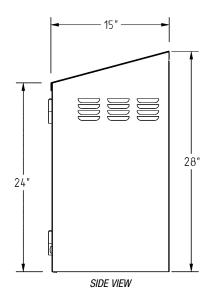


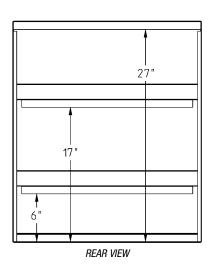
Item No.: .	
Project No.: .	
S.I.S. No.: .	

Chemical Storage Wall Cabinets









(model #WCH-24C-LL shown)

description	length in.	x width mm	Type 300 model #	Type 430 model #
all stainless steel, with left-hinged door	24" x 15"	610 x 381	WCH-24C-L	WCH4-24C-L
all stainless steel, with left-hinged door with key lock	24" x 15"	610 x 381	WCH-24C-LL	WCH4-24C-LL
all stainless steel, with right-hinged door	24" x 15"	610 x 381	WCH-24C-R	WCH4-24C-R
all stainless steel, with right-hinged door with key lock	24" x 15"	610 x 381	WCH-24C-RL	WCH4-24C-RL

EAGLE GROUP

100 Industrial Boulevard, Clayton, DE 19938-8903 USA Phone: 302-653-3000 or 800-441-8440 • Fax: 302-653-2065 www.eaglegrp.com • www.eaglemhc.com

Printed in U.S.A. ©2022 by Eagle Group

Rev. 04/22