

Profit from the Eagle Advantage®

# **Specification Sheet**

## **Short Form Specifications**

Eagle ADA/Ergonomic Height Adjustable Table, model \_\_\_\_\_\_. Tables available with 14/304 or 16/304 stainless steel tops. All with 90° downturn sides and 1½″ rolled front edge. Rear edges can be ordered with 1½″ roll or a 4″-high back splash. Tabletops come in standard sizes of 24″ x 48″/60″/72″ or 30″ x 48″/60″/72″. All tops are reinforced with stainless steel hat and leg channels, with patented uni-lok® gusset system. Legs are 1½″ 0.D. stainless steel, with 1½″ 0.D. stainless steel expanding sections. Standard 1″ stainless steel adjustable bullet feet are included. Heavy gauge stainless steel adjustable undershelf with marine edge. Crank pump case can be located on the left, right or center of the table.

h		T

#T2448SE-HA-R shown

## **Options / Accessories**

Consult factory for add-on accessories

### **EAGLE GROUP**

100 Industrial Boulevard, Clayton, DE 19938-8903 USA Phone: 302-653-3000 • 800-441-8440 • Fax: 302-653-2065 www.eaglegrp.com www.eaglegrpnews.com www.eaglemhc.com

For custom configuration or fabrication needs, contact our **SpecFAB® Division**. Phone: 302-653-3000 • Fax: 302-653-2065 • e-mail: quotes@eaglegrp.com

Item No.:	
Project No.:	
S.I.S. No.:	

# ADA/Ergonomic Height Adjustable Tables

#### MODELS:

□ T24\*SEB-HA
□ T24\*SE-HA
□ T24\*SEB-BS-HA
□ T24\*SEB-BS-HA
□ T24\*SE-BS-HA
□ T24\*SE-BS-HA

#### **Design & Construction Features**

- Infinite working heights between 32" and 40" (813 and 1016mm)—8" (203mm) of adjustability.
- 525-575 lb. weight capacity, depending on size of table

#### **Tabletop**

- Patented uni-lok® gusset system (patent # 5,165,349).
- All tabletops reinforced with stainless steel hat and leg channels, with 90° downturn sides and 1½" (38mm) rolled front edge.
- Offered in 16 gauge type 304 or 14 gauge type 304 stainless steel construction.
- Rear edges can be ordered with 1½" (38mm) roll or a
   4" (102mm)-high back splash.
- Crank pump case, with folding handle, can be located on the left, right, or center of the table.
- Works with 20" (508mm) standard drawers

#### Undershelf

 Heavy gauge stainless steel adjustable undershelf with marine edge.

#### Legs

- 1%" (41mm) 0.D. stainless steel legs, with 1½" (38mm) 0.D. stainless steel expanding sections.
- 1" (25mm) stainless steel adjustable bullet feet.





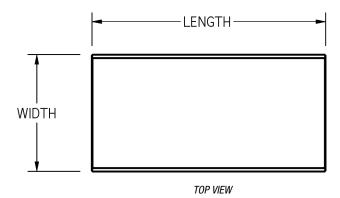


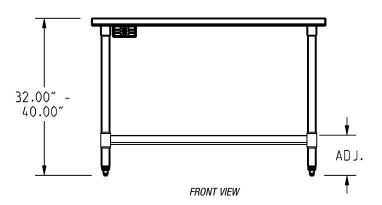
EG10.37 Rev. 08/23

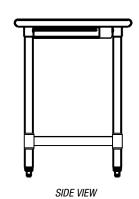


Item No.:	
Project No.:	
S.I.S. No.:	
_	

# **ADA/Ergonomic Height Adjustable Tables**







(FLAT TOP TABLE SHOWN WITH CRANK HANDLE AT LEFT END)

To indicate location of crank case, add suffix "-L" (left end), "-R" (right end), or "-C" (center) at end of model number. Example: T2448-SE-HA-L

					with Fla	at Top	with 4" (76mm) Backsplash		
width   length   weight		ight cap. <u>16/304 top</u>		14/304 top	<u>16/304 top</u>	14/304 top			
in. mm	in.	mm	lbs.	kg	model #	model #	model #	model #	
24" 610	48″	1219	575	260.8	T2448SEB-HA	T2448SE-HA	T2448SEB-BS-HA	T2448SE-BS-HA	
24″ 610	60″	1524	550	249.5	T2460SEB-HA	T2460SE-HA	T2460SEB-BS-HA	T2460SE-BS-HA	
24" 610	72″	1829	525	238.1	T2472SEB-HA	T2472SE-HA	T2472SEB-BS-HA	T2472SE-BS-HA	
30″ 762	48″	1219	575	260.8	T3048SEB-HA	T3048SE-HA	T3048SEB-BS-HA	T3048SE-BS-HA	
30″ 762	60″	1524	550	249.5	T3060SEB-HA	T3060SE-HA	T3060SEB-BS-HA	T3060SE-BS-HA	
30″ 762	72″	1829	525	238.1	T3072SEB-HA	T3072SE-HA	T3072SEB-BS-HA	T3072SE-BS-HA	

#### **EAGLE GROUP**

100 Industrial Boulevard, Clayton, DE 19938-8903 USA Phone: 302-653-3000 or 800-441-8440 • Fax: 302-653-2065 www.eaglegrp.com • www.eaglegrpnews.com • www.eaglemhc.com

Printed in U.S.A. ©2023 by Eagle Group

Rev. 08/23