

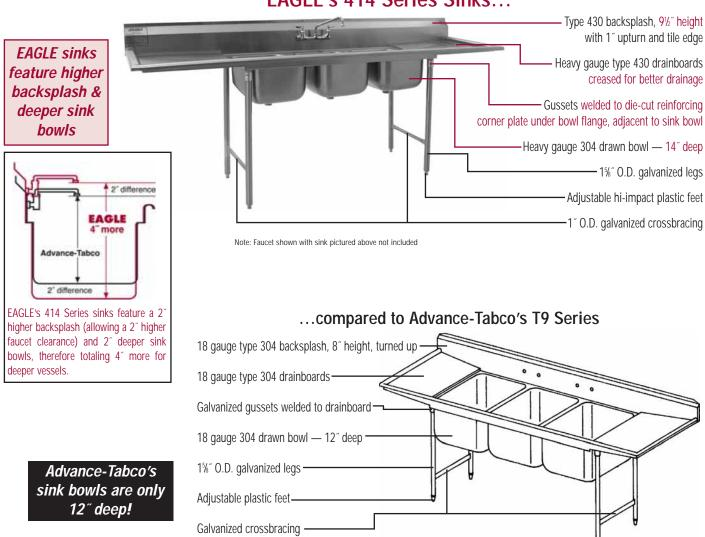


# Compare other sinks to EAGLE GROUP's.



Information in **color** indicates *EAGLE advantages*— Quality, Value, Reliability.

## EAGLE's 414 Series Sinks...



## Compare side-by-side

•		
	EAGLE 414 Series	Advance-Tabco's T9 Series
Sink bowls	14" deep, 17" flood level,	12" deep, 304 series stainless steel,
	type 304 stainless steel, five sizes available	five sizes available
Backsplash	9½" high, type 430 stainless steel, with	8" high, type 304 stainless steel,
	1" upturn and tile edge for easy installation	with upturn and tile edge
	and feathering to wall/splash surface	
Drainboards	Creased for maximum drainage, type 430	Not creased, type 304 stainless steel,
	stainless steel, available in 18", 24", 30", and 36" lengths	available in 18", 24", and 36" lengths
Crossbracing	1" diameter front-to-back, galvanized	Front-to-back, galvanized
Legs	1%" diameter, galvanized (stainless steel legs available)	1%" diameter, galvanized
Gussets	12 gauge, zinc-plated, welded to a	Galvanized, welded to a die-embossed
	die-cut heavy gauge reinforcing plate	reinforcing channel
Feet	High-impact adjustable plastic feet	Adjustable plastic feet
Additional	Higher faucet clearance	Less faucet clearance

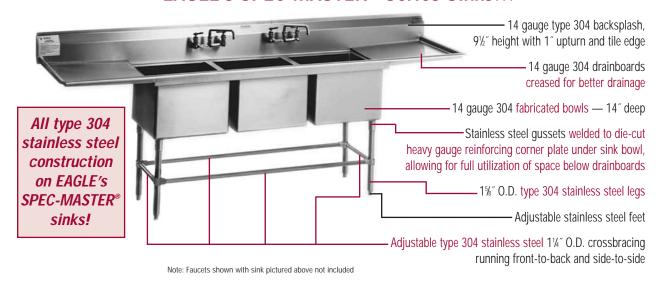


## Compare other sinks to EAGLE GROUP's.

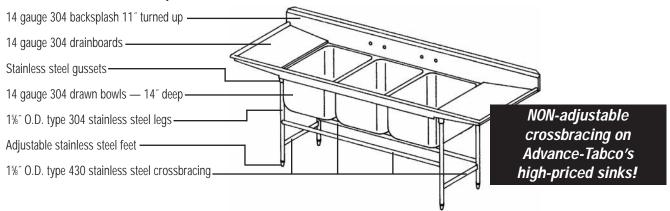


Information in **color** indicates *EAGLE advantages*— Quality, Value, Reliability.

## EAGLE's SPEC-MASTER® Series Sinks...



### ...compared to Advance-Tabco's 940 Series



## Compare side-by-side

-		
	EAGLE SPEC-MASTER® Series	Advance-Tabco's 940 Series
Sink bowls	14" deep, 17" flood level, 14 gauge type 304	14" deep, 14 gauge type 304
	stainless steel, fabricated, five sizes available	stainless steel, five sizes available
Backsplash	9½" high, 14 gauge type 304 stainless steel, with 1" upturn and	11" high, 14 gauge type 304
	tile edge for easy installation and feathering to wall/splash surface	stainless steel
Drainboards	Creased for maximum drainage, type 304	Not creased, type 304 stainless steel,
	stainless steel, available in 18", 24", 30", and 36" lengths	available in 18", 24", and 36" lengths
Crossbracing	Adjustable, type 304 stainless steel,	Type 430 stainless steel
	11/4" diameter, front-to-back and side-to-side	
Legs	1%" diameter, type 304 stainless steel	1%" diameter, type 304 stainless steel
Gussets	12 gauge stainless steel, welded to a die-cut	Stainless steel, welded to a
	heavy gauge reinforcing corner plate welded	die-embossed reinforcing channel
	directly under bowls for maximum strength and stability	ū
Feet	Adjustable stainless steel feet	Adjustable stainless steel feet

#### Sink Accessories

For more information on sinks and accessories, consult our Price List or check out our web site at www.eaglegrp.com.

#### **Faucets**

- Standard



#### Sink Covers

- Polyboard
- Stainless steel



#### **Drains**

- With 1.5" or 2" IPS connection
- · With or without overflow
- Twist handle drain available.



#### Also available:

Sink kits • Leg components • Plumbing components

The EAGLE Advantage can be summed up in two concise points: Price/value leadership and value-added service. EAGLE is committed to providing you the highest quality products while maintaining the cost competitiveness necessary in today's market.



