

Profit from the Eagle Advantage®

Specification Sheet

Short Form Specifications

Eagle Spec-Bar® Four Compartment Bar sink, model ______. Heavy gauge type 304 stainless steel sink bowls, body, legs, leg channels and cross rails. Four 10" x 14" x 9½"-deep stainless steel drawn sink bowls with drains and standpipe overflows. Stainless steel drainboards feature independent drains and removable perforated stainless steel inserts. T&S splash mounted faucet. Stainless steel adjustable bullet feet.

Item No.:
Project No.:
S.I.S. No.:

Spec-Bar® Four-Compartment Sinks

MODELS:

□ <i>B4-4-19</i>	☐ <i>B5.5L-4-24</i>	□ <i>B6RL-4-19</i>
□ B4-4-24	☐ <i>B5.5R-4-19</i>	□ <i>B6RL-4-24</i>
□ <i>B5L-4-19</i>	☐ <i>B5.5R-4-24</i>	☐ <i>B7RL-4-19</i>
□ <i>B5L-4-24</i>	□ <i>B6L-4-19</i>	☐ <i>B7RL-4-24</i>
□ <i>B5R-4-19</i>	□ <i>B6L-4-24</i>	☐ <i>B8RL-4-19</i>
□ <i>B5R-4-24</i>	□ <i>B6R-4-19</i>	☐ <i>B8RL-4-24</i>
□ <i>B5.5L-4-19</i>	□ <i>B6R-4-24</i>	



4-compartment sink

Design and Construction Features

- Body, legs and crossbracing constructed of type 304 stainless steel for strength and corrosion resistance.
- Backsplash, sides, bottom, front panel, drain pans, perforated inserts and bowls are constructed of 20 gauge stainless steel. Leg channels, legs and crossbracing are 16 gauge stainless steel.
- Legs are 1%" (41mm) diameter type 304 stainless steel with stainless steel bullet feet.
- Sink compartments are 10" x 14" x 9½" (254 x 356 x 241mm) with T&S hot and cold water faucet.
- Faucet is a backsplash mounted double hinged T&S faucet on 4" (102mm) centers and ½" (13mm) NPT inlet. Hot and cold water connections required.
- All models feature a backsplash mounted double-hinged T&S faucet.
- Stainless steel workboard on one or both sides with independent drain.
- Workboards feature removable perforated stainless steel insert.
- Drains are 1½" (38mm) I.P.S. threaded with nut and washer.

Options / Accessories

- Speed rail
- □ Scrap basket

EAGLE GROUP

100 Industrial Boulevard, Clayton, DE 19938-8903 USA Phone: 302-653-3000 • 800-441-8440 • Fax: 302-653-2065 www.eaglegrp.com

www.eaglemhc.com

For custom configuration or fabrication needs, contact our **SpecFAB® Division**. Phone: 302-653-3000 • Fax: 302-653-2065 • e-mail: quotes@eaglegrp.com







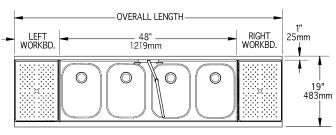
EG40.39 Rev. 05/24



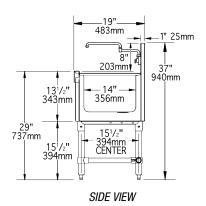
Item No.:	
Project No.:	
S.I.S. No.:	

Spec-Bar® Four-Compartment Sinks

19" (483mm)-wide Sinks

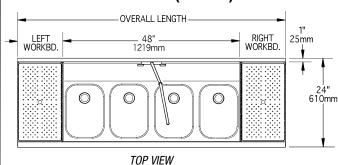


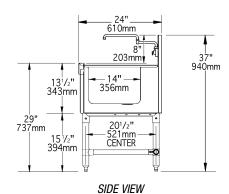
TOP VIEW



	overall length		drainboard length		drainboard	weight	
model #	in.	mm	in.	mm	location	lbs.	kg
B4-4-19	48″	1219	n/a		n/a	70	31.8
B5L-4-19	60″	1524	12″	305	left	80	36.3
B5R-4-19	60″	1524	12″	305	right	80	36.3
B5.5L-4-19	66″	1676	18″	457	left	85	38.6
B5.5R-4-19	66″	1676	18″	457	right	85	38.6
B6L-4-19	72″	1829	24"	610	left	90	40.8
B6R-4-19	72″	1829	24"	610	right	90	40.8
B6RL-4-19	72″	1829	12″	305	left & right	90	40.8
B7RL-4-19	84″	2134	18″	457	left & right	105	47.6
B8RL-4-19	96″	2438	24"	610	left & right	120	54.4

24" wide (610mm)





	overall length		drainboard length		drainboard	weight	
model #	in.	mm	in.	mm	location	lbs.	kg
B4-4-24	48″	1219	n/a		n/a	75	34.0
B5L-4-24	60″	1524	12″	305	left	85	38.6
B5R-4-24	60″	1524	12″	305	right	85	38.6
B5.5L-4-24	66″	1676	18″	457	left	90	40.8
B5.5R-4-24	66″	1676	18″	457	right	90	40.8
B6L-4-24	72″	1829	24"	610	left	95	43.1
B6R-4-24	72″	1829	24"	610	right	95	43.1
B6RL-4-24	72″	1829	12″	305	left & right	95	43.1
B7RL-4-24	84″	2134	18″	457	left & right	110	49.9
B8RL-4-24	96″	2438	24"	610	left & right	125	56.7

EAGLE GROUP

100 Industrial Boulevard, Clayton, DE 19938-8903 USA Phone: 302-653-3000 or 800-441-8440 • Fax: 302-653-2065

www.eaglegrp.com • www.eaglemhc.com

Printed in U.S.A. ©2024 by Eagle Group

Rev. 05/24